

Forward Looking Statements

THIS PRESENTATION MAY CONTAIN CERTAIN 'FORWARD-LOOKING STATEMENTS' AND PROJECTIONS PROVIDED BY OR ON BEHALF OF IMDEX LIMITED (IMDEX). FORWARD LOOKING STATEMENTS CAN GENERALLY BE IDENTIFIED BY THE USE OF FORWARD LOOKING WORDS SUCH AS, 'EXPECT', 'ANTICIPATE', 'LIKELY', 'INTEND', 'SHOULD', 'COULD', 'MAY', 'PREDICT', 'PLAN', 'PROPOSE', 'WILL', 'BELIEVE', 'FORECAST', 'ESTIMATE', 'TARGET' 'OUTLOOK', 'GUIDANCE' AND OTHER SIMILAR EXPRESSIONS WITHIN THE MEANING OF SECURITIES LAWS OF APPLICABLE JURISDICTIONS. THESE FORWARD-LOOKING STATEMENTS REFLECT VARIOUS ASSUMPTIONS MADE BY OR ON BEHALF OF IMDEX.

YOU ARE CAUTIONED NOT TO PLACE UNDUE RELIANCE ON FORWARD LOOKING STATEMENTS. THE STATEMENTS, OPINIONS AND ESTIMATES IN THIS PRESENTATION ARE BASED ON ASSUMPTIONS AND CONTINGENCIES SUBJECT TO CHANGE WITHOUT NOTICE, AS ARE STATEMENTS ABOUT MARKET AND INDUSTRY TRENDS, PROJECTIONS, GUIDANCE AND ESTIMATES.

THE FORWARD LOOKING STATEMENTS CONTAINED IN THIS PRESENTATION ARE NOT GUARANTEES OR PREDICTIONS OF FUTURE PERFORMANCE AND INVOLVE KNOWN AND UNKNOWN RISKS AND UNCERTAINTIES AND OTHER FACTORS, MANY OF WHICH ARE BEYOND THE CONTROL OF IMDEX, AND MAY INVOLVE SIGNIFICANT ELEMENTS OF SUBJECTIVE JUDGEMENT AND ASSUMPTIONS AS TO FUTURE EVENTS WHICH MAY OR MAY NOT BE CORRECT. THE FORWARD LOOKING STATEMENTS ARE SUBJECT TO SIGNIFICANT BUSINESS, ECONOMIC AND COMPETITIVE UNCERTAINTIES AND CONTINGENCIES ASSOCIATED WITH THE MINING – TECHNICAL SERVICES INDUSTRY WHICH MAY BE BEYOND THE CONTROL OF IMDEX WHICH COULD CAUSE ACTUAL

RESULTS OR TRENDS TO DIFFER MATERIALLY, INCLUDING BUT NOT LIMITED TO RETENTION OF KEY BUSINESS RELATIONSHIPS, ENVIRONMENTAL IMPACTS AND CLAIMS, OPERATIONAL AND EXECUTIONAL RISKS, RESEARCH AND DEVELOPMENT AND INTELLECTUAL PROPERTY RISKS, AN INABILITY TO MEET CUSTOMER DEMAND, PRICE AND CURRENCY FLUCTUATIONS, OPERATING RESULTS, LEGISLATIVE, FISCAL AND REGULATORY DEVELOPMENTS, ECONOMIC AND FINANCIAL MARKET CONDITIONS IN VARIOUS COUNTRIES, APPROVALS AND COST ESTIMATES, ENVIRONMENTAL RISKS, ABILITY TO MEET FUNDING REQUIREMENTS AND SHARE PRICE VOLATILITY. ACCORDINGLY, THERE CAN BE NO ASSURANCE THAT SUCH STATEMENTS AND PROJECTIONS WILL BE REALISED. IMDEX MAKES NO REPRESENTATIONS AS TO THE ACCURACY OR COMPLETENESS OF ANY SUCH STATEMENT OF PROJECTIONS OR THAT ANY FORECASTS WILL BE ACHIEVED.

A NUMBER OF IMPORTANT FACTORS COULD CAUSE ACTUAL RESULTS, ACHIEVEMENTS OR PERFORMANCE TO DIFFER MATERIALLY FROM THE FORWARD LOOKING STATEMENTS, INCLUDING THE RISKS AND UNCERTAINTIES SET OUT ABOVE. INVESTORS SHOULD CONSIDER THE FORWARD LOOKING STATEMENTS CONTAINED IN THIS PRESENTATION IN LIGHT OF THOSE MATTERS. THE FORWARD LOOKING STATEMENTS ARE BASED ON INFORMATION AVAILABLE TO IMDEX AS AT THE DATE OF THIS PRESENTATION. EXCEPT AS REQUIRED BY LAW OR REGULATION (INCLUDING THE ASX LISTING RULES), IMDEX UNDERTAKES NO OBLIGATION TO PROVIDE ANY ADDITIONAL OR UPDATED INFORMATION WHETHER AS A RESULT OF NEW INFORMATION, FUTURE EVENTS OR RESULTS OR OTHERWISE. INDICATIONS OF, AND GUIDANCE OR OUTLOOK ON, FUTURE EARNINGS OR FINANCIAL POSITION OR PERFORMANCE ARE ALSO FORWARD LOOKING STATEMENTS.



Presentation Overview

IMDEX VALUE PROPOSITION

1Q24 UPDATE

DEVICO UPDATE

FOCUS AREAS & OUTLOOK



Our purpose as a leading global mining-tech company is to efficiently and sustainably unlock the earth's value...



We are uniquely positioned to enable customers to find, define and mine orebodies with precision, confidence and at speed.



Value Proposition



REAL-TIME DATA AND ANALYTICS

TIMELY **INFORMATION** FOR CRITICAL **DECISION MAKING**





QUALITY DATA






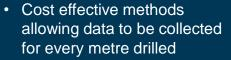
REPRESENTIVITY



TIME SAVINGS



- Industry leading sensors
- QA/QC at point of data collection
- Digital workflows reduce risk of human error
- · Al and machine learning remove human subjectivity



• Repeatable sensor-based data (IoG)

- Actionable information in real-time
- Driller operable instrumentation
- Autonomous operations
- · More efficient digital workflows



The Value of Information

IMARC CASE STUDY: SNOWY RIVER HYDRO 2.0


The Simple Plan:

- 27kms of tunnel to transport water up and down hill
- A power pump station 800m underground
- Multiple transmission poles and wires to shift power around the grid
- At full capacity, Snowy 2.0 will provide large-scale energy storage of 175 hours, or enough to power three million homes for a week

The Reality:

- Announced in March 2017 as a \$2bn scheme
- By the end of 2017 it was a **\$4.5bn** project
- By April 2019 costs had risen to \$5.1bn
- In August 2023, costs were estimated to be >\$12bn





The Value of Information

IMARC CASE STUDY: SNOWY RIVER HYDRO 2.0

What Went Wrong:

Florence (a tunnel boring machine) has been stuck for ~19 months having drilled 150m.

Key Cause:

Lack of knowledge of ground conditions.



"We've learnt some within SMEC were worried about the geology... wanted more drilling to understand the complex geology. It feared a tunnel boring machine might get stuck. Snowy Hydro rejected that advice.

...that **there wasn't enough information available** on the geological integrity of the tunnel path. And there wasn't enough testing done to say anything solid about the costs...

...ultimately it was about "weighing up the cost of more investigation work against the value of the additional data".

Tunnel Vision: The nation-building project that went horribly wrong – 4 Corners (ABC) – 23 Oct 2023



The Value of Information – A Success Story

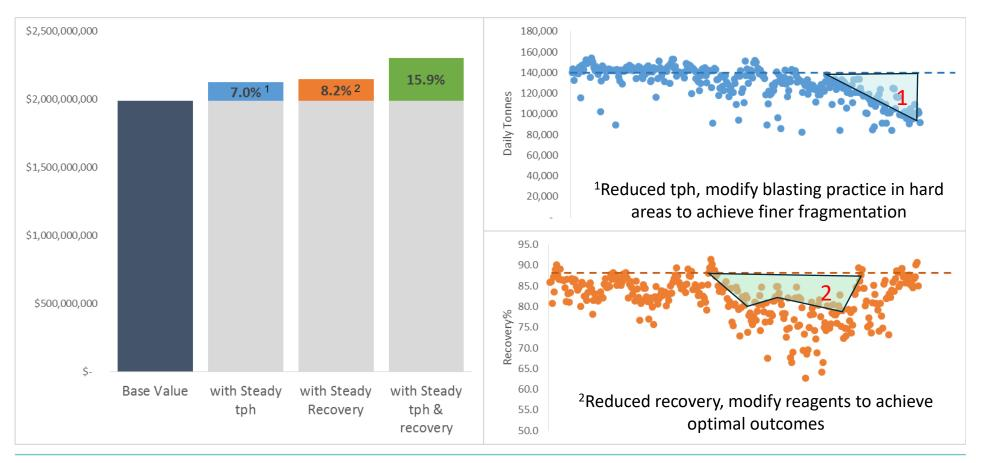
IMARC CASE STUDY: IMDEX TECHOLOGIES USED TO ALIGN LAST 100M OF ENGLISH FRENCH TUNNEL





The Value of Information in Orebody Knowledge

IMARC CASE STUDY: SINGLE COPPER CONCENTRATE OPEN CUT - OPPORTUNITY LOSS ESTIMATE (~5800tph PLANT)



The decline in copper recovery in the plant is directly related to the lack of knowledge of clays in the ore

Quantifying the value of orebody knowledge reduces risk, providing a substantial gain or preventing a substantial loss on a project

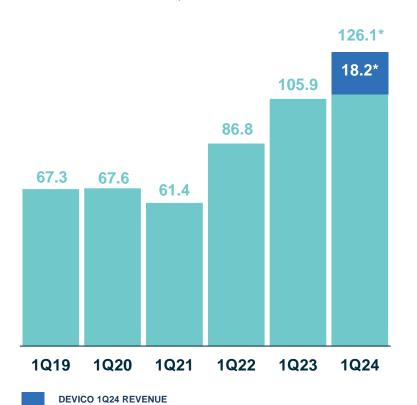


1Q24 Update



Encouraging Start to FY24

1Q REVENUE



All comparative periods include Devico unless indicated

19%*

1Q24 REVENUE ON 1Q23 (15% up at constant currency)

1 2%*

EX. DEVICO 1Q24 ON 1Q23 (1% down at constant currency)

10%*

1Q24 REVENUE ON 4Q23 (7% up at constant currency)

1Q and 4Q are typically the stronger quarters

1Q24 KEY STATISTICS (Ex. Devico)

Av. sensors on hire down 9% on pcp

ARPU up 4% on 1Q23 driven by survey stack upgrade cycle

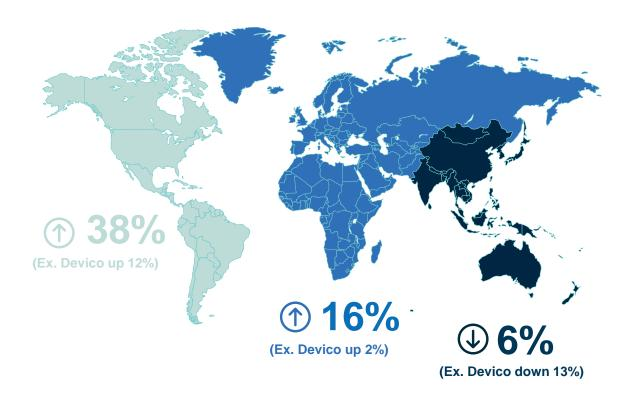
Sensor & SaaS now 58% of revenue (Inc. Devico 63%)

Av. sensors on hire up 8% on 4Q23



An Update Around Our Regions

1Q24 CONSOLIDATED REVENUE GROWTH UP 19%*



IMDEX

NORTH AMERICA

- Steady growth with demand for sensors, fluids and integrated solutions
- Juniors remain subdued in Canada, while activity with majors is increasing

SOUTH AMERICA

- Steady growth in Chile and Brazil
- Increasing activity in Argentina, some uncertainty due to political instability
- Drilling fluids continues to drive growth in the current year

AFRICA

- Steady activity following a period of strong growth in Central and Eastern Africa
- Some project delays and inconsistent activity in West Africa

EUROPE

 Robust growth in Europe with strong demand for fluids sales and Devico's DCD technology

AUSTRALIA

- Activity on the East Coast remains well supported with demand for both fluids and sensors
- Activity on the West Coast remains challenged, notably gold, has lower rig utilisation and project delays

ASIA

· Activity remains strong, particularly for fluid sales

What Our Customers Are Saying

"As we move into 2Q24, the monthly growth we experienced since the beginning of this calendar year is expected to continue...The need to replenish supply shortfalls for most metals remains a priority for mining companies...Commodity prices remain well above the level needed to support exploration, and we are already in discussions with several senior customers regarding their calendar 2024 programs, with many looking to book their rigs early."

- Major Drilling, Mr. Larocque
- 5 September 2023

"There is no doubt that while the nearer term macro picture presents challenges, the longer-term demand outlook for future-enabling metals and minerals is ever more compelling.

"As most major economies accelerate their decarbonisation programmes and as the global population grows by up to 2 billion people over the next 25 years, with an associated need for higher living standards, our objective is to grow the value of our business into that demand."

- Anglo American, Duncan Wanblad, Chief Executive27 July 2023



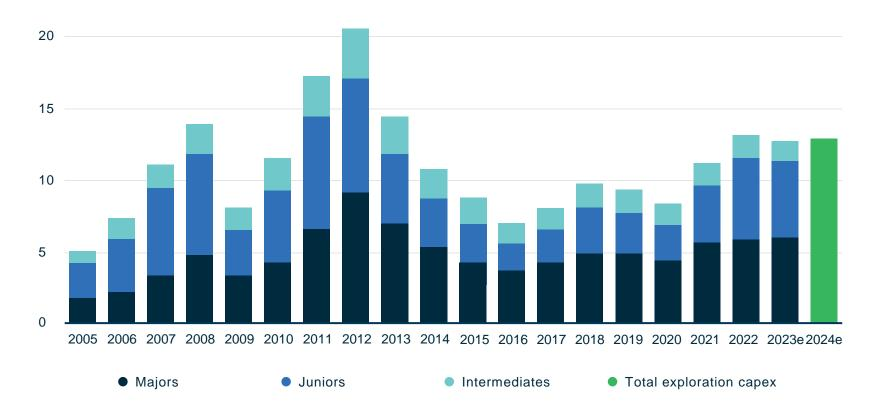
CY23 exploration spend is significantly below 2012 peak

CY23 exploration spend down 3% on CY22 (previously forecast to be down 15% – 20%)

CY23 exploration activity (drill holes) down 12% on CY22, highlighting high-cost environment

CY24 forecast to be similar to CY23 based on upgraded estimates

Global Mineral Exploration Spend (US\$bn)





Devico Update



Complementary Acquisitions – Devico Rationale

Complements rock knowledge sensor stack

✓ World-class R&D facility and team in Norway ✓ Leadership in directional drilling – a fast-growing market

Revenue synergies through cross selling products and networks Marketleadershipin Europe

✓ Cost synergies of approx. \$2m per annum



Devico Integration

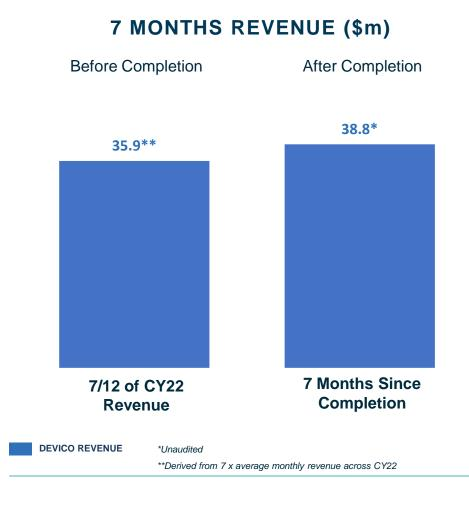
DEVICO INTEGRATION UPDATE SINCE COMPLETION ON 28 FEBRUARY 2023

- ✓ Zero safety incidents
- ✓ Focusing on people and integration for growth in FY25 and beyond
- Retention of all key management personnel and onboarding of all employees
- ✓ Operational integration completed for Australia, North America and Europe
- ✓ Completed the first entity merge
- ✓ Product integration plan completed

- Transition of sensor sales to rental model largely complete
- Device sensors enabled within IMDEX
 Global Digital Rentals system
- ✓ IT migration to enhance data security
- Office systems integration, excluding ERP for finance
- Identification of cost synergies facilities and duplicate roles



Devico Performance Supports Investment Thesis



Revenue in line with expectations at time of completion despite subdued conditions in Canada

DeviGyro sensor rentals within IMDEX network up 25% since completion

Active DCD projects up 14% since completion

Opportunities for margin expansion:

- Increasing % of revenue from higher margin sensor business
- Leveraging additional investment in DCD business – a fast-growing market
- Cross selling opportunities
- Cost synergies of ~\$2m per year



Focus Areas & Outlook



FY24 Focus Areas – Investing in Growth











Outlook

Near Term

IMDEX

INDUSTRY

 Av. 1Q24 sensors on hire up 8% from 4Q23 and remain down 9% on 1Q23

- Solution selling and directional drilling opportunities, particularly in North America and Africa
- Steady growth in all regions anticipated during FY24
- S&P reported budget CY23 spend down 3% on CY22
- Exploration activity tempered as resource companies respond to the high-cost environment – particularly WA
- Mid and major resource companies remain well funded

Medium to Longer Term

IMDEX

Revenue synergies from integration of Devico products

- Increasing revenue from higher margin sensors and software
- Increasing revenue from new business IMT and Digital

INDUSTRY

- As a result of stronger CY23 budgets, S&P now forecasting exploration spend to remain at similar levels in CY24
- A fundamental need to replace diminishing reserves and substantial demand for critical metals
- Deeper more complex ore bodies driving directional drilling, innovative solutions and orebody knowledge

FY24 FY25 +



Why We Continue to Deliver

A STRONG FINANCIAL PLATFORM

Strong history of EBITDA margin expansion

Strong operational cash generation with ability to reinvest

Strong balance sheet

People light, capex light

OUTPERFORMING INDUSTRY GROWTH

FY23 5-year revenue CAGR 13%

FY23 5-year EBITDA CAGR 24%1

Core business model profitable throughout past industry cycles

ABILITY TO ACCELERATE ORGANIC GROWTH

Technology leadership

Extension into adjacent mining production market

Integrated solution sales including hardware and software

ESTABLISHED GLOBAL CLIENT NETWORK

An unparalleled global footprint, present on 70% of sites

Operating in all key mining regions globally – exposure to any one region minimised

MARKET LEADING TECHNOLOGIES

Unique IP and cloud-connected technologies

Unrivalled integrated product offering

Commitment to ongoing R&D

Commodity agnostic with ability to leverage demand for critical metals

WORLD-CLASS R&D AND GEOSCIENCE CAPABILITIES

Leading mechanical, electrical, chemical and software engineers

Dedicated IMDEX test sites

World-class R&D facility in Norway to complement IMDEX facilities

TALENTED AND DIVERSE TEAM

Experienced leadership team

Building a high engagement culture with the ability to attract and retain talent

Strong employment value proposition

ENHANCING SUSTAINABLE OPERATIONS

Dedicated committee driving ESG strategy inside and outside of IMDEX

Sustainability forms part of disciplined R&D stage gate process





CONFIDENTIAL: FOR THE CUSTOMER'S INTERNAL CONSIDERATION ONLY.

THIS PRESENTATION HAS BEEN PREPARED BY IMDEX LIMITED ("THE COMPANY"). IT CONTAINS GENERAL BACKGROUND INFORMATION ABOUT THE COMPANY'S ACTIVITIES AND FORWARD-LOOKING STATEMENTS BASED ON INFORMATION KNOWN TO DATE AND SUBJECT TO VARIOUS RISKS, UNCERTAINTIES AND ASSUMPTIONS. IT IS INFORMATION GIVEN IN SUMMARY FORM AND ACTUAL RESULTS AND OUTCOMES MAY DIFFER. THE COMPANY HAS PREPARED THIS PRESENTATION BASED ON INFORMATION AVAILABLE TO IT, INCLUDING INFORMATION DERIVED FROM THIRD PARTY AND PUBLICLY AVAILABLE SOURCES THAT HAVE NOT BEEN INDEPENDENTLY VERIFIED. NO REPRESENTATION OR WARRANTY, EXPRESS OR IMPLIED, IS MADE AS TO THE ACCURACY, COMPLETENESS, OR RELIABILITY OF THE INFORMATION, OPINIONS AND CONCLUSIONS EXPRESSED.

THIS PRESENTATION IS NOT (AND NOTHING IN IT SHOULD BE CONSTRUED AS) AN OFFER OR INVITATION CAPABLE OF ACCEPTANCE, NEITHER THIS DOCUMENT, NOT ANYTHING IN IT FORMS ANY CONTRACT OR COMMITMENT.

©IMDEX LIMITED 2022

